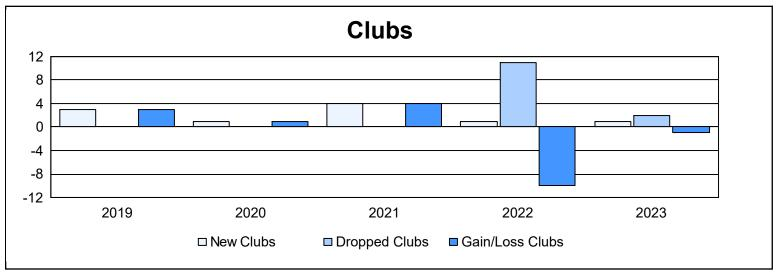
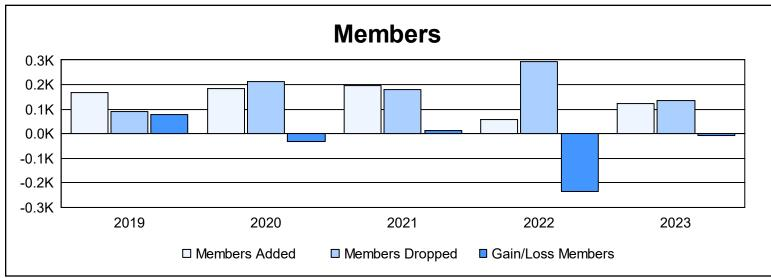
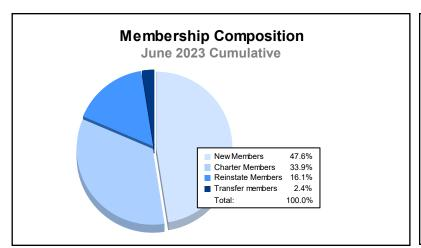
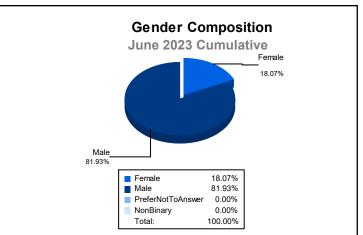
District 409 As of June 2023 Cumulative

Year	New Clubs	Dropped Clubs	Gain/ Loss Clubs	New Members	Charter Members	Reinstate Members	Transfer Members	Total Member Added	Total Members Dropped	Gain/ Loss Members
2018-2019	3	0	3	63	88	16	1	168	89	79
2019-2020	1	0	1	36	76	71	0	183	213	-30
2020-2021	4	0	4	99	82	7	6	194	180	14
2021-2022	1	11	-10	33	22	0	1	56	292	-236
2022-2023	1	2	-1	59	42	20	3	124	133	-9
Average	2	3	-1	58	62	23	2	145	181	-36









MBR0065 Page 2 of 2 5/10/2024 0:27:49PM